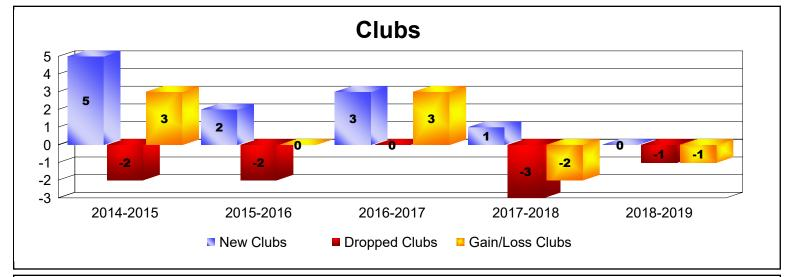
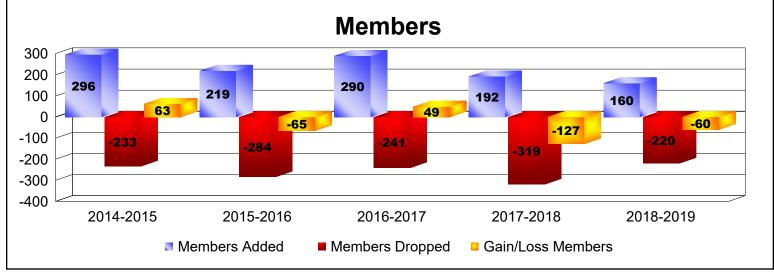
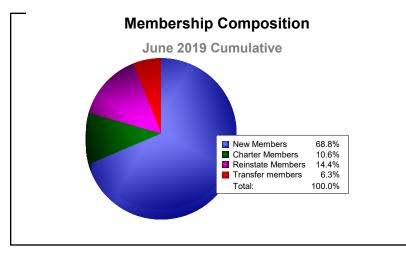
District 4 L5

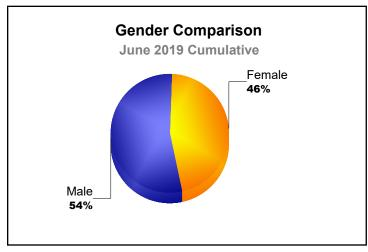
As of June 2019 Cumulative

Year	New Clubs	Dropped Clubs	Gain/ Loss Clubs	New Members	Charter Members	Reinstate Members	Transfer Members	Total Member Added	Total Members Dropped	Gain/ Loss Members
2014-2015	5	-2	3	157	114	6	19	296	-233	63
2015-2016	2	-2	0	148	52	7	12	219	-284	-65
2016-2017	3	0	3	189	77	8	16	290	-241	49
2017-2018	1	-3	-2	138	25	9	20	192	-319	-127
2018-2019	0	-1	-1	110	17	23	10	160	-220	-60
Average	2	-2	1	148	57	11	15	231	-259	-28









MBR0065 Page 1 of 1 10/23/2019 1:29:22PM